# AT4033a/SM

# CARDIOID CAPACITOR MICROPHONE



#### **Description**

The AT4033a/SM is a transformerless studio microphone designed for use in the most demanding applications. Specifically, the AT4033a/SM utilizes a gold-plated, "aged-diaphragm" capacitor element with an internal baffle plate to increase the signal-to-noise ratio of the microphone system. This, coupled with low-noise transformerless electronics, makes this microphone ideal for the most critical digital recordings. The dynamic range of the AT4033a/SM is 128 dB without the built-in attenuator, and it accepts up to 145 dB SPL without capsule or electronic-system distortion above 1% T.H.D.

The AT4033a/SM is the culmination of extensive field evaluations in studio environments with resultant significant advances in microphone performance factors. The AT4033a/SM's low-noise circuitry is symmetrical and transformerless, resulting in exceptional transient response and clean output signals, even under high-output conditions. The microphone is totally free of the distortion associated with conventional transformer-coupled outputs. Its fast response to transients contributes to the open, transparent reproduction of even the most troublesome of instruments and sound effects. To ensure optimum performance, a floating-construction element provides isolation from noise and vibration.

The AT4033a/SM combines the benefits of exceptionally low selfnoise with very high output. Equally important, it handles very high sound pressure levels with ease. The AT4033a/SM may be used with confidence in a wide variety of miking applications even under the stringent demands of modern digital recording systems. A switchable 10 dB (nominal) pad is built-in, increasing the SPL capabilities to 155 dB SPL.

An integral 80 Hz hi-pass filter provides easy switching from a flat frequency response to a low-end roll-off. The hi-pass switch is recessed to prevent accidental activation. The hi-pass position reduces the microphone's sensitivity to "popping" in close vocal use, and handling noise. It reduces the pickup of low-frequency ambient noise (i.e. traffic, air-handling systems, etc.) and room reverberation.

An internal open-cell foam windscreen is permanently installed inside the case assembly between the grille and element for "pop" protection.

The AT4033a/SM features undistorted reproduction of high sound pressure level signals at all frequencies. The 2-micron-thick vapor-deposited gold diaphragm provides accurate reproduction of even the most subtle sounds, especially high-frequency signals not easily reproduced by conventional large-diaphragm condenser transducers.

The diaphragm of every AT4033a/SM is aged through five different steps to assure the optimum characteristics achieved will remain constant over years of use.

The symmetrical housing assembly surrounding the microphone capsule and its open acoustical environment allow the off-axis response

where natural reproduction of off-axis sound is of paramount importance. The resultant 90° off-axis curve is nearly a perfect facsimile of the on-axis curve, but attenuated by 6 dB.

The AT4033a/SM will operate in conjunction with any remote "phantom" or "simplex" power source supplying 48 volts DC, such as the AC-powered Audio-Technica AT8801 single-channel and CP8506 four-channel phantom power supplies.

The AT4033a/SM includes an AT8441 shock mount. This effective shock mount fits <sup>5</sup>/<sub>8</sub>"-27 threaded stands. A stand clamp without shock mount, the AT8430, is available as an optional accessory.



AT4033a/SM with included AT8441shock mount

### **Architects and Engineers Specifications**

The microphone shall be a cardioid capacitor with a frequency response of 30 Hz to 20,000 Hz. It shall operate from an external 48V DC ( $\pm$ 4V) phantom power source. The element shall be internally shock mounted. The microphone shall have a protective foam pop filter between the case assembly and the diaphragm.

Nominal open-circuit output voltage shall be 25.1 mV at 1 kHz, 1 Pascal. The microphone shall have an output impedance of 100 ohms and output shall be transformerless balanced. The microphone shall accept a 145 dB SPL at 1 kHz while producing no greater than 1% T.H.D.

The microphone shall have a length of 6.69" (170.0 mm), a maximum body diameter of 2.10" (53.4 mm), and a weight of 13.4 oz (380 grams). Finish shall be matte black.

The Audio-Technica AT4033a/SM is specified.

### AT4033a/SM

Spec	ific	catio	ns†
------	------	-------	-----

opcomeations -		
ELEMENT	Fixed-charge back-plate permanently polarized capacitor	
POLAR PATTERN	Cardioid (Unidirectional)	
FREQUENCY RESPONSE	30-20,000 Hz	
OPEN CIRCUIT SENSITIVITY (1 kHz)	$-32$ dB (25.1 mV) $\pm$ 2 dB, re 1V at 1 Pa*1	
IMPEDANCE	100 ohms	
MAXIMUM INPUT SOUND LEVEL	145 dB SPL, 1 kHz at 1% T.H.D. 155 dB SPL, with 10 dB pad (nominal)	
NOISE, TYPICAL (A-WEIGHTED) <sup>2</sup>	17 dB SPL	
DYNAMIC RANGE, TYPICAL	128 dB, 1 kHz at Max SPL	
SIGNAL-TO-NOISE RATIO, TYPICAL	77 dB, 1 kHz at 1 Pa*	
HI-PASS FILTER (LOW-END ROLL-OFF)	80 Hz, 12 dB/octave	
POWER REQUIREMENTS	48V DC phantom (±4V)	
CURRENT CONSUMPTION, TYPICAL	3.2 mA	
WEIGHT (LESS CABLE AND CLAMP)	13.4 oz (380 g)	
DIMENSIONS	6.69" (170.0 mm) long, 2.10" (53.4 mm) maximum body diameter	
ACCESSORIES FURNISHED	AT8441 shock mount for 5/8"-27 threaded stands; protective carrying case	

<sup>†</sup> In the interest of standards development, A.T.U.S. offers full details on its test methods to other industry professionals on request.

### **Optional Accessories:**

- AT8137 large cylindrical foam windscreen.
- AT8314 2-conductor, shielded, vinyl-jacketed, broadcast-type cable with XLRF-type connector at microphone end, XLRM-type connector at equipment end. Available in 10', 20', 25', 30', 50' & 100' lengths.
- AT8430 stand clamp for 5/8"-27 threaded stands.
- CP8506 four-channel 48V phantom power supply (AC powered).
- AT8801 single-channel 48V phantom power supply (AC powered).

#### One-Year Limited Warranty

One-Year Limited Warranty
Audio-Technica microphones and accessories purchased in the U.S.A. are warranted for one year from date of purchase by Audio-Technica U.S., Inc. (A.T.U.S.) to be free of defects in materials and workmanship. In event of such defect, product will be repaired promptly without charge or, at our option, replaced with a new product of equal or superior value if delivered to A.T.U.S. or an Authorized Service Center, prepaid, together with the sales slip or other proof of purchase date. Prior approval from A.T.U.S. is required for return. This warranty excludes defects due to normal wear, abuse, shipping damage, or failure to use product in accordance with instructions. This warranty is void in the event of unauthorized repair or modification, or removal or defacing of the product labeling.

For return approval and shipping information, contact

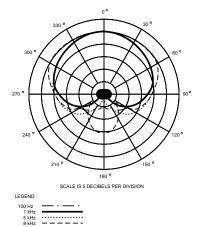
For return approval and shipping information, contact the Service Department, Audio-Technica U.S., Inc., 1221 Commerce Drive, Stow, Ohio 44224.

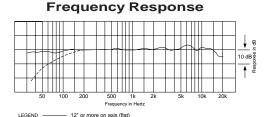
Except to the extent precluded by applicable state law, A.T.U.S. will have no liability for any consequential, incidental, or special damages; any warranty of merchantability of fitness for particular purpose expires when this warranty expires.

This warranty gives you specific legal rights, and you may have other rights which vary from state to state.

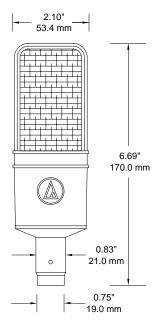
Outside the U.S.A., please contact your local dealer for

#### **Polar Pattern**





#### **Dimensions**





<sup>\* 1</sup> Pascal = 10 dynes/cm<sup>2</sup> = 10 microbars = 94 dB SPL

<sup>&</sup>lt;sup>1</sup> Measured at diaphragm

<sup>&</sup>lt;sup>2</sup> Using Audio Precision System One